

WFB2804SA

254L single door freezer, stainless steel with pole handles, a fingerprint resistant finish, 6 full width freezer baskets, twist & serve icemaker, quick freeze function & 3 star energy rating



Product Details

FEATURES

Quick freeze function	Freezer temperature alarm	Pigeon pairing capability	Twist ice and serve (removable) make ice with ease and cool drinks at a twist		
Full-width freezer baskets	Multi-flow air delivery system	Electronic temperature controls	R600a refrigerant better for the environment		

BENEFITS

Understanding new capacity and energy ratings From the 15th August 2021, the way refrigerators are tested to calculate Energy Star Ratings and energy consumption have changed. This means that the capacity and energy rating calculations have changed, however the product remains unchanged. Be sure to check all new ratings to ensure that your comparisons are consistent with the new standards.

Pigeon Pair

Westinghouse's vertical fridges and freezers can be combined in one space to give you a pigeon pair. This provides you with the maximum fresh food and freezer storage in one unit- truly the big fridge for the big family

Twist ice and Serve

Whether its for an afternoon juice or a whisky on the rocks, the easy to access bin ensures you always have ice to hand. Just fill the tray, freeze, then twist. Ice when you need it

Full-width freezer baskets

Easy storage, ultimately reducing the time you need to keep the door open and making life easier when entertaining or preparing for the family.

Specifications

PRODUCT PROFILE

Domestic warranty details (yrs)	2
Additional domestic warranty for the sealed refrigeration system only (yrs)	3
Refrigerator Type	vertical freezer
Exterior door finish	Stainless steel
Fridge door opening	reversible
Cooling system	frost free
Refrigerant	R600a

DIMENSIONS

Total height (mm)	1746
Cabinet height (mm)	1746
Total width (mm)	595
Cabinet width (mm)	595
Total depth (mm)	700
Cabinet depth (mm)	560
Depth door open 90degree (mm)	1175
Freezer Compartment Capacity (L) - AS/NZS 4474.1 2007 (IEC 62552- 2015) *	254
Total Capacity (L) - AS/NZS 4474.1 2007 (IEC 62552- 2015) *	254
Freezer compartment capacity (gross in litres)	280
Total Gross Capacity (L)	280



ENERGY

Energy Star Rating - 3 AS/NZS 4474.1 2007 (IEC 62552- 2015) *

Energy Consumption (kWh/year) - AS/NZS 4474.1 2007 (IEC 62552-2015) *

Energy Star Rating AS/NZS 3.0 4474.2:2009

Energy consumption AS/NZS 4474.2:2009 (kWhr/yr)

352

286

REFRIGERATOR SYSTEM

Controls	electronic (with display)		
Controls location	external		
Controls type	touch		
Control functions	quick freeze function,freezer temp alarm,eco mode		

FREEZER COMPARTMENT

SHELVING

ICE FACILITY		 Shelving
Ice cube storage bin	1	 Type of shelf
Twist ice and serve	2	Number of sh

Shelving	glass shelf
Type of shelf	spill safe shelf
Number of shelves	2

BASKET/DRAWER

Full width plastic basket

Basket/Drawer runner system

rollers

4


OTHER PROPERTIES

Half width shallow freezer 1 drawer

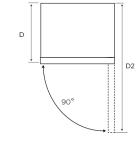


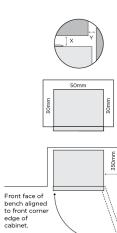
Dimensions

WRB5004SC/WC WFB4204SC/WC WRB3504SA/WA WFB2804SA/WA WRM2400WE WFM1700WE









Minimum Recommended Airspaces

If you have a cupboard above the refrigerator with a rear gap of less than 100mm (Y), recommended minimum clearance at the top of the refrigerator increases from 30mm to 70mm (X).

Please note: Doors are designed to sit proud of cabinetry (not flush).

When positioned in a corner area, clearance of at least 350mm on the hinge side will allow the doors to open enough to enable the removal of the bins and shelves#.

Dimensions	Product Height (H)	Product Width (W)	Product Depth (D)	Product Depth (D2) (Door Open)	Airspace	Side - both	Тор	Behind
WRB5004SC/WC	1725	699	641	1360	WRB5004SC/WC	30	30	50
WFB4204SC/WC	1725	699	769	1360	WFB4204SC/ WC	30	30	50
WRB3504SA/WA	1746	595	700	1175	WRB3504SA/ WA	30	30	50
WFB2804SA/WA	1746	595	700	1175	WFB2804SA/ WA	30	30	50
WRM2400WE	1434	550	545	1050	WRM2400WE	30	30	50
WFM1700WE	1434	550	560	1065	WFM1700WE	30	30	50

IMPORTANT

These dimensions are a guide only. All measurements are in millimetres (mm). For complete installation instructions, refer to the manual provided with product. © 2021 Electrolux Home Products Pty Ltd. ABN 51 004 762 341. W_DIM_SD_Oct21



Terms and Conditions

IMPORTANT

This is a guide of product dimensions only. For complete installation instructions, refer to the manual provided with product.

PRODUCT INFORMATION

The descriptors and illustrations in this publication apply to the specific products and models described as at the date of issue. Under our policy of continuous productdevelopment, product specifications may change without notice. Prospective purchasers should therefore check with their retailer to ensure this publication correctly describes theproducts that are being offered for sale. All information supplied is to be used for general reference purposes only and is on the understanding that Electrolux Home Products PtyLtd (Australia) and Electrolux (NZ) Ltd (New Zealand) will not be liable for any loss, liability or damage of whatever kind arising as a result of reliance on such information. Colours ofproducts illustrated are as close as printing limitations allow. Electrolux will at all times comply with its obligations pursuant to law including Trade Practices (Australian Consumer Law) Act and Regulations.

WARRANTY

This warranty only applies to Appliances purchased and used in Australia or New Zealand and used in normal domestic applications and is in addition to (and does not exclude, restrict, or modify in any way) any non-excludable statutory warranties in Australia or New Zealand. All warranties are subject to the conditions set out in the warranty card accompanying the product when purchased.

ELECTROLUX HOME PRODUCTS AUSTRALIA

telephone: 1300 363 640 fax: 1800 350 067 email: customercare@electrolux.com.au web: www.electrolux.com.au

ELECTROLUX HOME PRODUCTS NEW ZEALAND telephone: 09 573 2230 fax: 09 573 2221 email: customercare@electrolux.co.nz web: www.electrolux.co.nz